## **General Specification**

- Digital ON DELAY Timer with Out1 (Delayed) & Out2 (Instantaneous) outputs ON DELAY with power ON or Flashing; user selectable
- Displays SET or count down values
- Front panel selectable time base; 99.9 seconds, 999 seconds, 99.9 minutes, 999 minutes
- Front panel dimension: 48x48mm
- Easy installation with plug-in connectors

## Technical Specification:

- Panel Hole Sizes : 46x46mm
- Display
- : 1x3 Digit 7 Segment display : Instantaneous and delayed output after START ON or flashing Function
- START Input 11 & 12 pins; 100....240VAC, 50/60Hz, max. 3mA
- : 99.9 sec., 999 sec., 99.9 min. veya 999 min (selectable) : 0.1 sec. / 1 sec. / 0.1 min. / 1 min • Scale
- Resolution : ± %1.5 (of SET Value)
- Accuracy Delayed Output
- : Out1; Relay (NO-O-NC), 250VAC, 2A Resistive load • Instant. Output : Out2; Relay (NO-0), 250VAC, 2A Resistive load
- Supply Voltage : 100....240VAC, 50/60Hz
- Power Consump. : < 5VA</li> Operating Temp. : -20 °C....55 °C
- Operating Altitude : < 2000m

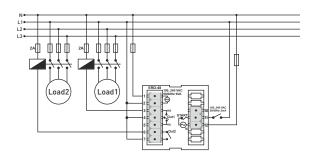
## Marning:

- Use twisted pair and shielded signal cables. Connect shield to ground from the device side. Keep all signal cables away from circuit breakers, devices/cables emitting electrical noise and power cables.
- Take precauitons against environmental conditions like humidity, vibration, pollution and high/low temperature during
- Use a fuse (slow 250mA 250VAC) on supply input of the device. Use appropriate cables for supply connections. Apply safety

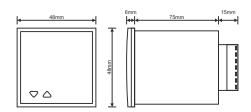
1

MADE IN TURKEY

Connection: -

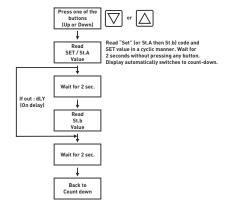


Dimensions:

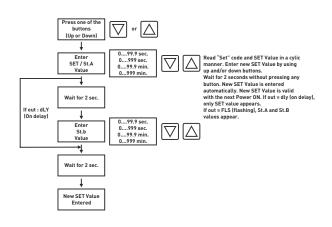


2

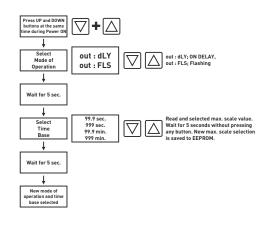
## Read SET Value:



Enter New SET Value: ····



Select Mode of Operation & Time Base:



Operation: -

